Efficacy and Safety of Plecanatide in Patients With Irritable Bowel Syndrome With Constipation: **Pooled Analysis of 2 Randomized Clinical Trials**

P2023

Richard Krause, MD, FACG¹; Jennifer Christie, MD²; Robert Kirshoff, MS³; Anhthu Nguyen³; Patrick Griffin, MD³

¹WR-ClinSearch, Chattanooga, TN; ²Emory School of Medicine, Atlanta, GA; ³Synergy Pharmaceuticals, New York, NY

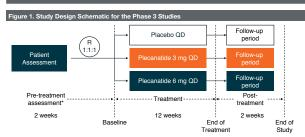
Introduction

- Irritable bowel syndrome with constipation (IBS-C) is a chronic condition affecting approximately 5% of the United States population (~16 million people), though prevalence may be underestimated as many people exhibit IBS-C symptoms without a formal diagnosis.¹²
- IBS-C is characterized by recurrent abdominal pain related to defecation and/or associated with reduced stool frequency and lumpy/hard stools.2
- IBS-C significantly impacts patients' quality of life, work productivity, personal activity, and healthcare
- Plecanatide is structurally identical to human uroguarylin, with the exception of a single amino acid substitution (glutamic acid for aspartic acid in the 3rd position), and both contain 2 disulfide bonds and 2 charged amino acids within the pH-sensitive region. These features are important for the peptide conformation required for binding to the GC-C receptor, and the amino acid substitution in plecanatide commission regiment of unioning tide to the CCC ecopyon, and the animation and stress greater implications in the calculation of the commission of the commi
- Plecanatide is approved in the United States for the treatment of adults with chronic idiopathic
 constipation and is under evaluation for approval to treat adults with IBS-C.

Objective

To evaluate the efficacy and safety of plecanatide 3 mg and 6 mg once-daily in adult patients with IBS-C, through a pooled analysis of two phase 3 clinical trials.

Methods



- Patients were randomized (1:1:1) to placebo, plecanatide 3 mg, or plecanatide 6 mg, stratified by gender, for 12 weeks of treatment

Key Inclusion/Exclusion Criteria

- Males and females (aged 18–85 yrs; BMI of 18–40 kg/m²) meeting Rome III criteria for IBS-C were eligible to participate.
- Patients were ineligible to participate if:
- They were pregnant or lactating.
- They had any pre-existing medical condition that was considered clinically significant enough to potentially interfere with study assessments or the patient's participation in and completion of the study.
- Patients who met the Rome III criteria for IBS-C must also have demonstrated the following during the 2-week pretreatment electronic diary assessment
- Completed ≥5 of the 7 daily diary entries in both weeks
- Reported ≤3 complete spontaneous bowel movement (CSBMs) per week or ≤6 spontaneous bowel
- Did not report Bristol Stool Form Scale (BSFS) score of 7 for ≥1 day/week or 6 for >1 day/week for
- Did not report worst abdominal pain intensity score (11-point numeric rating scale) of 0 for >2 days. week or an average score of <3 for either of the two weeks

Efficacy, Safety, and Tolerability Measures



daily CSBM, complet

Primary Efficacy Endpoint

- The percentage of Overall Responders, defined as a patient who was a Weekly Responder for ≥6 of 12 treatment weeks (**Figure 2**). Secondary Efficacy Endpoints
- Key secondary efficacy endpoints included the percentage of Sustained Efficacy Responders (Figure 2). the change from baseline in stool consistency, and the change from baseline in straining seve
- Other secondary endpoints included:
- Change from baseline in CSBM frequency rates
- Change from baseline in the severity of abdominal symptoms
- Percentage of patients experiencing a CSBM or SBM within 24 hours after the first dose of study medication Mean scores on Patient Global Assessment questionnaires for treatment satisfaction and treatment

Safety was assessed by the incidence, nature, and severity of adverse events (AEs).

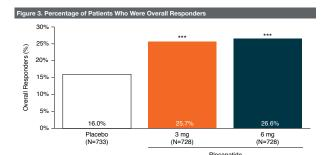
Statistical Analysis

- The primary efficacy analysis and secondary efficacy analyses of the responder endpoints used the Cochran-Mantel-Haenszel test stratified by gender.
- Continuous (change from baseline) efficacy endpoints were analyzed by analysis of covariance, with the
 model including fixed effects for gender (stratification variable) and treatment and a covariate for the

Results

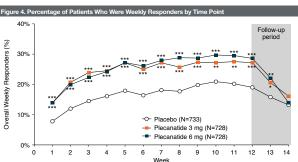
	Placebo N=733	Plecanatide 3 mg N=728	Plecanatide 6 mg N=728
Age, years, mean (range)	43.9 (18-81)	43.5 (18-83)	43.1 (18-83)
Gender			
Female	74.2%	73.8%	74.0%
Male	25.8%	26.2%	26.0%
Race		.,	
White	73.4%	72.7%	71.2%
Black	22.1%	21.4%	24.6%
Other	4.5%	5.9%	4.2%
BMI, kg/m², mean (range)	28.0 (18-40)	28.2 (18-40)	28.0 (17-42)
Disease characteristics, mean (SD)			
CSBMs/week	0.23 (0.5)	0.24 (0.5)	0.27 (0.5)
Stool consistency	2.0 (1.0)	2.0 (0.9)	1.9 (0.9)
Straining severity	6.6 (1.9)	6.7 (1.9)	6.7 (1.9)
Abdominal pain	6.3 (1.7)	6.3 (1.7)	6.2 (1.8)

- 2189 patients were included in the intention-to-treat population, with similar demographics between treatment groups and across studies (Table 1).
- These studies enrolled a large percentage of men (~26%) compared with other phase 3 IBS-C clinical



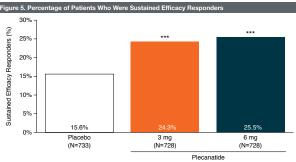
***P<0.001 vs placebo

· Plecanatide treatment resulted in a significantly greater percentage of Overall Responders compared with placebo (Figure 3).



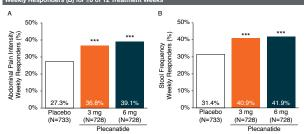
*** P<0.001, ** P<0.01, * P<0.05 vs placebo.

Significant differences favoring plecanatide over placebo were apparent following the first week of



A significantly greater percentage of plecanatide-treated patients were Sustained Efficacy Respondent





Plecanatide treatment resulted in a significantly greater percentage of patients who were Abdominal Pain Intensity Weekly Responders (Figure 6A) and Stool Frequency Weekly Responders (Figure 6B) for ≥6 of the 12 weeks compared to placebo.

Significantly more plecanatide-treated patients experienced a CSBM (Figure 7A) or an SBM (Figure 7B) within 24 hours after the first dose of study medication compared to placebo-treated patients.

	Placebo N=733	Plecanatide 3 mg N=728	Plecanatide 6 mg N=728
CSBMs/week, LS mean (SE)	0.74 (0.078)	1.22 (0.079)***	1.41 (0.079)***
Stool consistency, LS mean (SE) ^a	0.90 (0.055)	1.42 (0.054)***	1.48 (0.055)***
Straining severity, LS mean (SE) ^b	-1.41 (0.080)	-2.02 (0.078)***	-2.11 (0.080)***
Abdominal pain, LS mean (SE) ^b	-1.26 (0.070)	-1.57 (0.069)***	-1.63 (0.070)***
Abdominal bloating, LS mean (SE) ^b	-1.19 (0.068)	-1.51 (0.068)***	-1.56 (0.068)***
Treatment satisfaction, mean ^c	2.4	2.8***	2.7***
Treatment continuation, mean ^c	3.4	3.8***	3.8***

- Plecanatide significantly improved the frequency of CSBMs, as well as patient-reported symptoms
- At week 12, significantly more plecanatide-treated patients indicated being satisfied with and having a desire to continue with treatment compared to placebo-treated patients (P<0.001, all comparisons

Table 3. Summary of Adverse Events (AEs)					
Patients, n (%)	Placebo N=730	Plecanatide 3 mg N=726	Plecanatide 6 mg N=726		
≥1 AE	136 (18.6%)	173 (23.8%)	144 (19.8%)		
Diarrhea	7 (1.0%)	31 (4.3%)	29 (4.0%)		
AE by maximum severity					
Mild	85 (11.6%)	96 (13.2%)	78 (10.7%)		
Moderate	44 (6.0%)	60 (8.3%)	55 (7.6%)		
Severe	7 (1.0%)	17 (2.3%)	11 (1.5%)		
AE leading to discontinuation	3 (0.4%)	18 (2.5%)	16 (2.2%)		
Diarrhea	0	9 (1.2%)	10 (1.4%)		
Serious AEs	6 (0.8%)	6 (0.8%)	5 (0.7%)		

Two deaths were reported during the study. One patient succumbed to a pulmonary embolism during the screening period (i.e., did not receive study drug). The second death was due to accidental drowning, which occurred after randomization, and was considered.

- The rate of AEs was similar across treatment groups (Table 3), with diarrhea as the only AE occurring in ≥2% of patients and at an incidence greater than placebo
- Discontinuation due to an AE occurred in 2.3% of plecanatide-treated patients compared with 0.4% of placebo-treated patients, with diarrhea being the most common to the placebo-treated patients, with diarrhea being the most common to the placebo-treated patients.
- Severe diarrhea was reported in 1.0% and 0.4% of patients in the plecanatide 3 mg and 6 mg treatment groups, respectively, and in 0.1% of patients receiving placebo.

Discussion

- The hallmark symptoms of IBS-C (abdominal pain and infrequent stools), as well as secondary symptoms (stool consistency, straining severity, abdominal bloating), were significantly improved with 12 weeks of plecanatide treatment compared with placebo.
- Both components of the primary Overall Responder endpoint (reduction in abdominal pain plus increase in weekly CSBM frequency) demonstrated statistically significant results; thus, both contributed to the significance of the primary endpoint.
- Plecanatide-treated patients experienced low rates of AEs, including diarrhea and low rates of treatment discontinuation due to diarrhea, indicating a benign safety and
- Results from the Patient Global Assessment questionnaires indicated a greater overall satisfaction with plecanatide compared with placebo and a greater intent treatment in patients receiving plecanatide than those receiving placebo.
- The pooled results of two large-scale, randomized, double-blind, placebo-controlled, phase 3 trials of adults with IBS-C demonstrated that once-daily oral plecanatide (at 3 mg is currently under review by the Food and Drug Administration for the treatment of IBS-C in adults.

References

1. Hungin AP, Chang L, Locke GR, Dennis EH, Barghout V, Aliment Pharmacol Ther. 2005;21(11):1365-75. 2. Lacy BE, Mearin F, Chang L, Chey WD, Lembo AJ, Simren M, Spiller R. Gastroenterology. 2016;150(6):

3. Heidelbaugh JJ, Stelwagon M, Miller SA, Shea EP, Chey WD. Am J Gastroenterol. 2015;110(4):580-7.

4. Ruiz-López MC, Coss-Adame E. Rev Gastroenterol Mex. 2015;80(1):13-20.

Nyrop KA, Palsson OS, Levy RL, Von Korff M, Feld AD, Turner MJ, Whitehead WE. Aliment Pharmaco Ther. 2007;26(2):237-48.

Acknowledgments

6. Rey E, Balboa A, Mearin F. Am J Gastroenterol. 2014;109(6):876-84.

Funding for this study and poster support were provided by Synergy Pharmaceuticals Inc. Writing and