**POSTER NUMBER** 113

# Characterization of Abdominal Pain Response in Patients With Diarrhea-Predominant Irritable Bowel Syndrome Treated With Rifaximin

Anthony Lembo, MD¹; Satish Rao, MD²; Zeev Heimanson, PharmD³; Mark Pimentel, MD⁴

Beth Israel Deaconess Medical Center, Boston, MÁ; Augusta University, Augusta, GA; Salix Pharmaceuticals, Bridgewater, NJ; Cedars-Sinai Medical Center, Los Angeles, CA

### INTRODUCTION

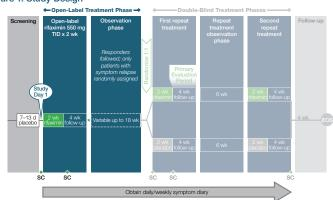
- Recurrent abdominal pain is a key symptom of irritable bowel syndrome (IBS)1 and a common reason, along with symptom frequency, for patients to seek out healthcare services<sup>2</sup>
- Alterations in the gut microbiota may cause IBS and impact pain perception<sup>3</sup>
- The nonsystemic antibiotic rifaximin is approved in the United States for the treatment of adults with diarrhea-predominant IBS (IBS-D) and has demonstrated efficacy in phase 3 trials, 4,5 possibly through its effects in the gastrointestinal tract (eq. gut microbiota)
- Given that abdominal pain is a key symptom in patients with IBS-D, the efficacy of rifaximin in improving abdominal pain was further evaluated

## AIM

• To characterize the impact of a 2-week course of open-label rifaximin therapy on abdominal pain in adults with IBS-D

- Post hoc analysis of data from the phase 3 Targeted nonsystemic Antibiotic Rifaximin Gut-selective Evaluation of Treatment for IBS-D (TARGET) 3 trial<sup>4</sup>
- Eligible patients were ≥18 years of age, diagnosed with IBS (based on Rome III criteria), with average symptom severity scores during a 2-week, placebo-screening phase of ≥3 for IBS-related abdominal pain and ≥3 for bloating, and had ≥2 days per week with Bristol Stool Scale (BSS) type 6 (mushy) or 7 (watery) stool
- Patients received open-label rifaximin 550 mg three times daily for 2 weeks (Figure 1)

Figure 1. Study Design



\*Nonresponders withdrawn and proceeded to EOS.

EOS = end of study; TID = three times daily; SC = stool collection

Adapted with permission from Lembo A, et al. Gastroenterology ?

#### **METHODS**

- Responders (patients with ≥30% decrease from baseline in mean weekly pain score and ≥50% decrease from baseline in frequency of BSS type 6 or 7 stool during ≥2 of the first 4 weeks post-treatment) were followed for up to an additional 18 weeks or until loss of treatment response (observation phase; Figure 1)4
- Loss of treatment response was defined as <30% decrease from baseline in mean weekly pain score or <50% decrease from baseline in number of days/week with BSS type 6 or 7 stool for ≥3 weeks of a consecutive, rolling 4-week period during the 18-week observation phase
- Abdominal pain scores were assessed daily by patient response to the question "In regards to your specific IBS symptom of abdominal pain, on a scale of 0 ("no pain at all") to 10 ("worst possible pain"), what was your worst IBS-related abdominal pain over the
- Abdominal pain responders were defined as patients with ≥30% improvement from baseline in the weekly mean abdominal pain score during ≥2 of the first 4 weeks post-treatment
- For the current analysis, abdominal pain recurrence was defined as <30% improvement in weekly mean abdominal pain score for ≥3 weeks during a rolling 4-week consecutive period of the 18-week observation phase

Abdominal Pain : Abdominal Pain

· Results were analyzed using observed case methodology (patients were excluded if they had insufficient data to determine efficacy)

### **RESULTS**

A total of 2579 individuals were treated with rifaximin (Table 1)

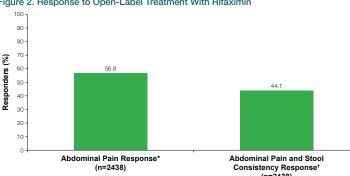
#### Table 1. Demographic and Baseline Characteristics

Parameter	Overall Population	Responders	Nonresponders
	(N=2579)	(n=1384)*	(n=1054)*
Age, y, mean (SD)	46.4 (13.7)	47.0 (13.8)	45.7 (13.5)
Female, n (%)	1760 (68.2)	952 (68.8)	709 (67.3)
Race, n (%) White Black Other	2155 (83.6)	1177 (85.0)	857 (81.3)
	289 (11.2)	129 (9.3)	146 (13.9)
	135 (5.2)	78 (5.6)	51 (4.8)
Duration since first onset of IBS symptoms, y, mean (SD)	10.9 (10.8)	11.4 (11.1)	10.1 (10.2)
Average daily score, mean (SD) Abdominal pain Stool consistency Bloating IBS symptoms	5.5 (1.7)	5.5 (1.6)	5.6 (1.7)
	5.6 (0.8)	5.6 (0.8)	5.6 (0.9)
	4.1 (0.9)	4.1 (0.9)	4.1 (1.0)
	4.2 (0.9)	4.1 (0.9)	4.2 (0.9)

#### **RESULTS**

- 56.8% of 2438 evaluable patients were abdominal pain responders (Table 2; Figure 2)
- Baseline demographic and disease characteristics were similar for abdominal pain responders versus nonresponders (Table 1)
- 1074 of 1384 abdominal pain responders met the original coprimary endpoint of the study (population of 44.1% of 2438 patients who were abdominal pain and stool consistency responders [Figure 2])4 and were included in the up to 18 weeks of additional follow-up (ie, up to 22 weeks post-treatment; Table 2)

Figure 2. Response to Open-Label Treatment With Rifaximin

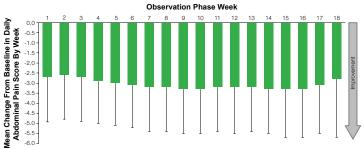


• 382 (35.6%) of 1074 abdominal pain responders did not experience recurrence through 22 weeks post-treatment, and the median time to abdominal pain recurrence was 14.0 weeks (Table 2)

Table 2. Abdominal Pain Response Profile			
4 weeks post-treatment			
Abdominal pain responders, n/n (%)*	1384/2438 (56.8)		
22 weeks post-treatment			
No recurrence of abdominal pain,† n/n (%)	382/1074 <sup>‡</sup> (35.6)		
Median time to recurrence, wk	14.0		

• For abdominal pain responders evaluated during the additional 18 weeks of follow-up, the decrease (improvement) from baseline in daily pain scores, assessed weekly, ranged from -2.6 to -3.3 (Figure 3)

Figure 3. Mean Improvement in Average Daily Abdominal Pain Score by Week in Evaluable Abdominal Pain Responders\*



Patient, n<sup>†</sup> 1118 1008 856 692 596 527 460 411 372 340 312 290 269 240 203 165 122 51

### CONCLUSIONS

- A single, 2-week course of rifaximin 550 mg three times daily was efficacious in improving abdominal pain symptoms and provided durable response for a median of 3.5 months post-treatment
- Rifaximin is efficacious in relieving abdominal pain in adults with IBS-D

REFERENCES: 1. Lacy BE, et al. Gastroenterology. 2016;150(6):1393-1407. 2. Hungin APS, et al. Aliment Pharmacol Ther. 2005;21(11):1365-1375. 3. Mayer EA, et al. Castroenterology. 2014;146(6):1500-1512. 4. Lembo A, et al. Gastroenterology. 2016;151(6):1113-1121. 5. Pimentel M et al. Dig Dis Sci. 2011;56(7):2067-2072.

ACKNOWLEDGMENTS: The trial and post hoc analyses were supported by Salix Pharmaceuticals. Technical editorial and medical writing assistance was provided under the direction of the authors by Many Beth Monoref, Pfb, and Jillian Gee, Phb, Synchrony Medical Commur LLC, West Chester, PA. Funding for this support was provided by Salix Pharmaceuticals.

DISCLOSURES: AL reports serving as a consultant for Salix Pharmaceuticals. SR reports receiving a research grant for rifaximin in irritable bowel syndrome from Salix Pharmaceuticals. ZH reports being an employee of Salix Pharmaceuticals. MP reports serving as a consultant for and receivir research grants from Salix Pharmaceuticals. In addition, Cedars-Sinai Medical Center has a licensing agreement with Salix Pharmaceuticals.



