# Rifaximin Plus Lactulose Is More Efficacious Than Lactulose Alone for the Prevention of Overt Hepatic Encephalopathy in Patients With or Without Ascites

Kris V. Kowdley, MD<sup>1</sup>; Nancy S. Reau, MD<sup>2</sup>; Nikolaos Pyrsopoulos, MD<sup>3</sup>; Christopher Allen, MS<sup>4</sup>; Zeev Heimanson, PharmD<sup>4</sup>; Arun J. Sanyal, MD<sup>5</sup>

<sup>1</sup>Liver Institute Northwest, Seattle, WA; <sup>2</sup>Rush University, Chicago, IL; <sup>3</sup>Rutgers University, Newark, NJ; <sup>4</sup>Salix Pharmaceuticals, Bridgewater, NJ; <sup>5</sup>Virginia Commonwealth University, Richmond, VA

No Baseline Ascites (n=246)

## **BACKGROUND**

- Rifaximin (Xifaxan®) 550 mg twice daily (BID) is indicated for the reduction in risk of overt hepatic encephalopathy (OHE) recurrence in adults<sup>1</sup>
- Ascites is a risk factor for OHE development<sup>2,3</sup>
- Data are lacking on the efficacy and safety of rifaximin in patients with baseline ascites and a history of OHE

# AIM

 To evaluate the efficacy and safety of rifaximin plus lactulose versus lactulose alone in patients subgrouped by presence or absence of ascites at baseline

# **METHODS**

- Pooled post hoc analysis of a phase 3 randomized, double-blind trial (ClinicalTrials.gov identifier: NCT00298038)4 and a phase 4 open-label clinical trial (NCT01842581)
- Patient population: adults with cirrhosis and a history of OHE during the previous 6 months who were in OHE remission
- Patients were subgrouped post hoc by the baseline presence or absence of ascites

#### **Treatment**

- In the phase 3 trial, rifaximin 550 mg BID or placebo was administered with optional lactulose (titrated to 2-3 soft stools/day) for 6 months
- In the phase 4 trial arm (included in current analysis), rifaximin 550 mg BID plus lactulose (titrated to 2-3 soft stools/day) was administered for 6 months\*
- Lactulose alone was defined as placebo plus lactulose

### **Assessments**

- In the phase 3 trial, clinic visits occurred on Day 0 (±1), Days (±2) 7, 14, 28, 42, 56, 70, 84, 98, 112, 126, 140, 154, 168, and during the follow-up visit (14±2 days after the end of treatment)
- Clinic visits on Days 42, 70, 98, 126, and 154 were optional (ie, only conducted if an investigator deemed an in-person clinic visit necessary); instead, a telephone call (±2 days) was conducted
- In the phase 4 trial, clinic visits occurred on Day 1, Days (±2) 28, 56, 84, 112, 140, 168, and during the follow-up visit (14±2 days after the end of treatment)
- Efficacy endpoints were time to first breakthrough OHE episode (Conn score ≥2) and time to first hepatic encephalopathy (HE)-related hospitalization (original trial endpoints)
- Hazard ratio estimates were obtained using a Cox proportional hazards model with effect for treatment, and P values were based on the score statistic
- Adverse events (AEs) were monitored throughout the trials

# **RESULTS**

- 135 patients had ascites at baseline, and 246 patients had no ascites (**Table 1**)
- Significantly fewer patients with baseline ascites treated with rifaximin plus lactulose had an OHE episode versus lactulose alone (27.4% [23/84] vs 58.8% [30/51]; *P*<0.001)
- Demonstrated a 63% reduction in risk of breakthrough OHE during 6 months of treatment with rifaximin plus lactulose versus lactulose alone (HR, 0.37 [Figure 1A]; number needed to treat [NNT] = 3)
- In addition, significantly fewer patients without baseline ascites treated with rifaximin plus lactulose versus lactulose alone had an OHE episode (14.5% [22/152] vs 43.6% [41/94]; P<0.0001)
  - Demonstrated a 72% reduction in risk of breakthrough OHE during 6 months of treatment with rifaximin plus lactulose versus lactulose alone (HR, 0.28 [Figure 1B]; NNT = 3)

# Table 1. Baseline Characteristics by Presence or Absence of Ascites

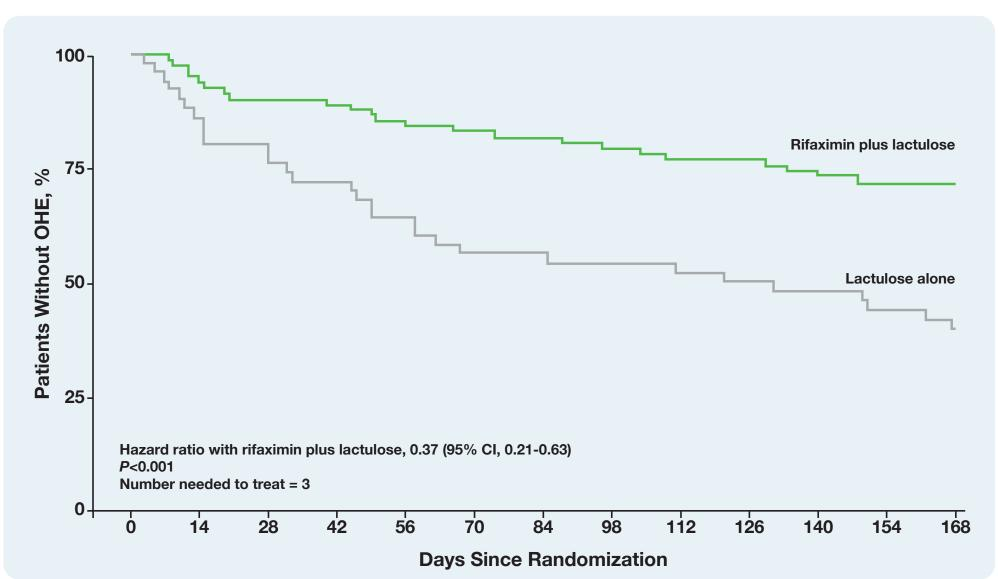
**Baseline Ascites (n=135)** 

		301100 (II—100)	110 20000 / 1001100 (11-210)				
Parameter	Rifaximin Plus Lactulose (n=84)	Lactulose Alone (n=51)	Rifaximin Plus Lactulose (n=152)	Lactulose Alone (n=94)			
MELD							
Mean (SD)	13.5 (3.5)	14.1 (4.2)	11.9 (3.3)	12.2 (3.5)			
Median	13.0	14.1	12.2	11.8			
Child-Pugh class, n (%)							
Α	12 (14.3)	11 (21.6)	68 (44.7)	38 (40.4)			
В	55 (65.5)	30 (58.8)	69 (45.4)	37 (39.4)			
С	12 (14.3)	8 (15.7)	8 (5.3)	5 (5.3)			
Missing	5 (6.0)	2 (3.9)	7 (4.6)	14 (14.9)			
Duration of current OHE remission, d, median							
	57.0	52.0	57.0	63.0			
OHE episodes during previous 6 mo, n (%)							
1	29 (34.5)	0*	57 (37.5)	0*			
2-3	48 (57.1)	47 (92.2)	80 (52.6)	85 (90.4)			
≥4	4 (4.8)	4 (7.8)	11 (7.2)	8 (8.5)			
Missing	3 (3.6)	0	4 (2.6)	1 (1.1)			
*An inclusion criterion of	the phase 3 trial was that pat	ients had a history of ≥2 episod	es of OHE during the previous	6 months.4			

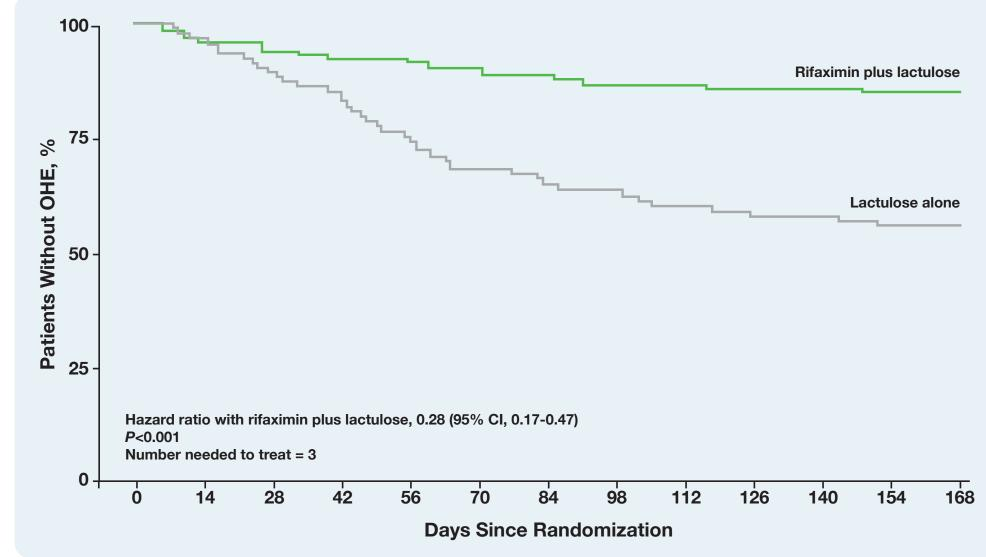
MELD = Model for End-Stage Liver Disease: OHE = overt hepatic encephalopathy

Figure 1. Time to First Breakthrough OHE Episode in Patients With (A) or Without (B) Baseline Ascites

#### A. With Ascites







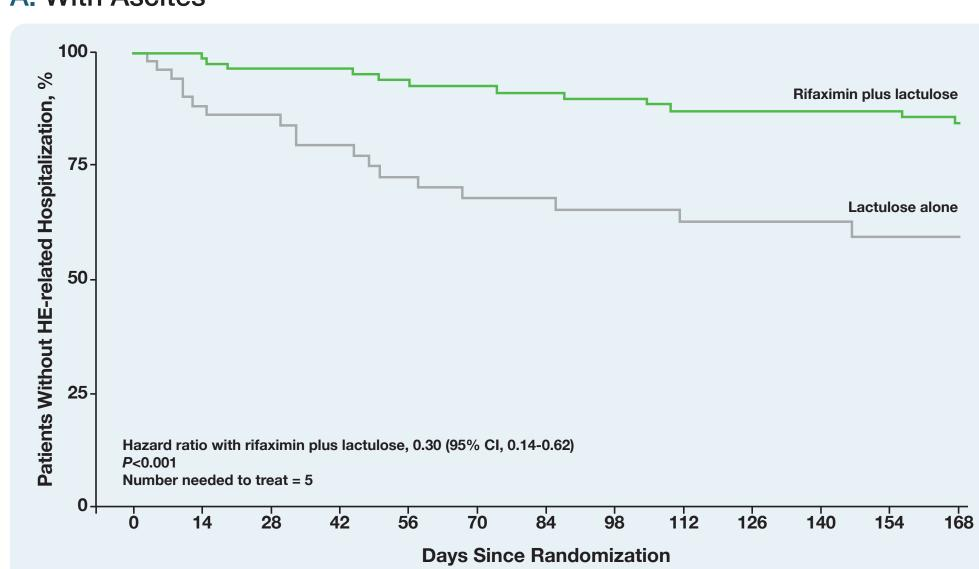
OHE = overt hepatic encephalopathy.

# **RESULTS**

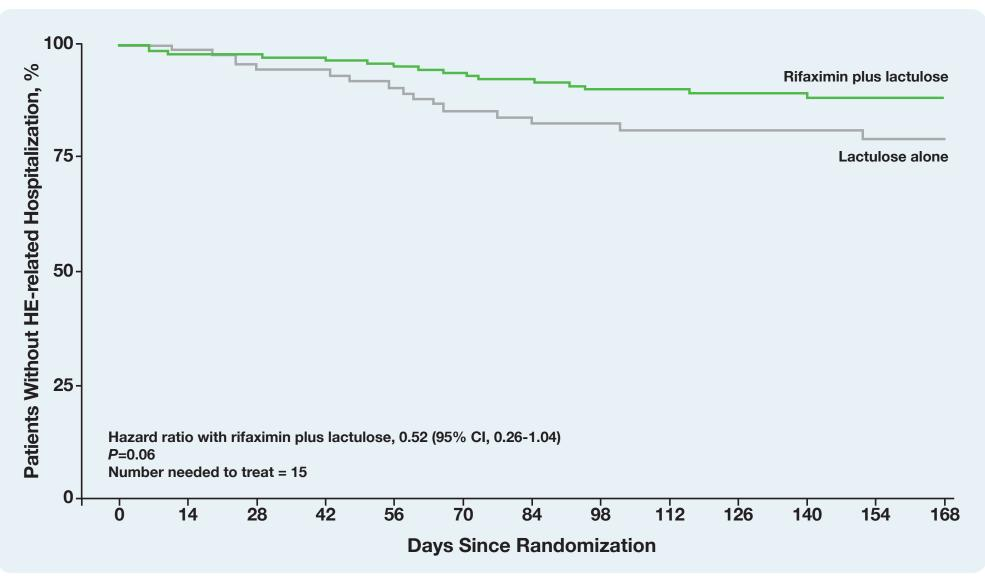
- In addition, patients with baseline ascites treated with rifaximin plus lactulose had a significantly lower incidence of a first HE-related hospitalization versus lactulose alone (14.3% [12/84] vs 35.3% [18/51]; P<0.001)
- Demonstrated a 70% reduction in risk during 6 months of treatment with rifaximin plus lactulose versus lactulose alone (HR, 0.30 [Figure 2A]; P<0.001; NNT = 5)
- In patients without ascites at baseline, a numeric difference favoring rifaximin plus lactulose versus lactulose alone in the percentage of patients with an HE-related hospitalization was observed (10.5% [16/152] vs 17.0% [16/94]; P=0.06; Figure 2B)
- However, this difference was not statistically significant (P=0.06), possibly related to the smaller sample size in the lactulose-alone arm
- Rifaximin plus lactulose was generally well tolerated, regardless of baseline ascites status (Table 2)

Figure 2. Time to First HE-Related Hospitalization in Patients With (A) or Without (B) Baseline Ascites

#### A. With Ascites



# **B.** Without Ascites



# Table 2. Summary of AEs

	Baseline Ascites (n=135)		No Baseline Ascites (n=246)	
Patients With an AE, n (%)	Rifaximin Plus Lactulose (n=84)	Lactulose Alone (n=51)	Rifaximin Plus Lactulose (n=152)	Lactulose Alone (n=94)
Any AE	72 (85.7)	49 (96.1)	116 (76.3)	77 (81.9)
Serious AE	43 (51.2)	27 (52.9)	42 (27.6)	33 (35.1)
Discontinuations due to AE	23 (27.4)	24 (47.1)	23 (15.1)	33 (35.1)
Most common AEs*				
Abdominal distension	7 (8.3)	4 (7.8)	10 (6.6)	8 (8.5)
Abdominal pain	11 (13.1)	7 (13.7)	9 (5.9)	4 (4.3)
Anemia	6 (7.1)	5 (9.8)	7 (4.6)	1 (1.1)
Asthenia	3 (3.6)	5 (9.8)	3 (2.0)	7 (7.4)
Back pain	2 (2.4)	5 (9.8)	7 (4.6)	5 (5.3)
Constipation	7 (8.3)	5 (9.8)	11 (7.2)	5 (5.3)
Cough	6 (7.1)	1 (2.0)	9 (5.9)	10 (10.6)
Diarrhea	10 (11.9)	7 (13.7)	18 (11.8)	14 (14.9)
Dizziness	8 (9.5)	9 (17.6)	15 (9.9)	4 (4.3)
Dyspnea	7 (8.3)	4 (7.8)	12 (7.9)	3 (3.2)
Fatigue	11 (13.1)	7 (13.7)	15 (9.9)	11 (11.7)
Headache	5 (6.0)	6 (11.8)	13 (8.6)	11 (11.7)
HE	15 (17.9)	20 (39.2)	17 (11.2)	25 (26.6)
Insomnia	10 (11.9)	4 (7.8)	14 (9.2)	7 (7.4)
Muscle spasms	7 (8.3)	3 (5.9)	16 (10.5)	7 (7.4)
Nausea	17 (20.2)	9 (17.6)	14 (9.2)	12 (12.8)
Peripheral edema	14 (16.7)	5 (9.8)	21 (13.8)	8 (8.5)
Pruritus	14 (16.7)	4 (7.8)	3 (2.0)	5 (5.3)
Urinary tract infection	10 (11.9)	5 (9.8)	6 (3.9)	9 (9.6)
Vomiting	6 (7.1)	6 (11.8)	10 (6.6)	8 (8.5)

# CONCLUSIONS

- Rifaximin plus lactulose was more efficacious than lactulose alone for reducing the risk of OHE recurrence and reducing the risk of HE-related hospitalizations in adults with or without ascites at start of therapy
- Ascites is a risk factor for OHE development,<sup>2,3</sup> and rifaximin was effective in this high-risk patient population
- Therefore, patients with ascites and a history of OHE may benefit from the addition of rifaximin to lactulose therapy to reduce the risk of future OHE episodes

**REFERENCES: 1.** Xifaxan tablets, for oral use. Salix Pharmaceuticals; 2023. **2.** Tapper EB, et al. Hepatology. 2018;68(4):1498-1507. **3.** Vilstrup H, et al. Hepatology. 2014;60(2):715-735. **4.** Bass NM, et al. N Engl J Med. 2010;362(12):1071-1081. ACKNOWLEDGMENTS: The trials and current analyses were supported by Salix Pharmaceuticals. Technical editorial and medical writing assistance were provided under direction of the authors by Mary Beth Moncrief, PhD, Synchrony Medical Communications, LLC, West Chester, PA. Funding for this assistance was provided by Salix Pharmaceuticals.

DISCLOSURES: KVK reports receiving grants from Allergan, Conatus Pharmaceuticals, CymaBay Therapeutics, Enanta Pharmaceuticals, Genfit, Gilead Sciences, HighTide Therapeutics, Intercept Pharmaceuticals, and La Jolla Pharmaceutical; being an advisory board member/consultant for Assembly Biosciences, Blade Therapeutics, CymaBay Therapeutics, Enanta Pharmaceuticals, Genfit, Gilead Sciences, HighTide Therapeutics; and receiving personal fees from AbbVie, Gilead Sciences, and Intercept Pharmaceuticals. NSR reports being a consultant for AbbVie, Arbutus Biopharma, Gilead Sciences, Intercept Pharmaceuticals, and Salix Pharmaceuticals, and receiving research support (paid to institution) from AbbVie and Gilead Sciences. NP reports having been a clinical trial investigator for Salix Pharmaceuticals. CA and ZH are employees of Salix Pharmaceuticals. AJS reports receiving research funding (paid to his institution) from Boehringer Ingelheim, Bristol-Myers Squibb, Conatus Pharmaceuticals, Cumberland Pharmaceuticals, Echosens, Gilead Sciences, Immuron, Intercept Pharmaceuticals, Merck & Co, Novartis, and Sequana Therapeutics; serving as a consultant for ARTham Therapeutics, AstraZeneca, Bird Rock Bio, Blade Therapeutics, Conatus Pharmaceuticals, Echosens, Eli Lilly, Gilead Sciences, Glympse Bio, HemoShear Therapeutics, MedImmune (AstraZeneca), NASH Pharmaceuticals, Novartis, Novo Nordisk, Pfizer, ProSciento, Salix Pharmaceuticals, Sanofi, Terns Pharmaceuticals, and Teva Pharmaceutical Industries; serving as a scientific advisor for Albireo Pharma, AstraZeneca, and MedImmune; being a stock shareholder of DURECT Corp, Exhalenz, Galmed Pharmaceuticals, Genfit, Indalo Therapeutics, and Tiziana Life Sciences; and participating in research collaborations with CymaBay Therapeutics, Labcorp, and Second Genome.

\*The rifaximin alone group is not included in the current pooled analysis.



